Depression and Suicidality among Cuyahoga County Adolescents

Briana McIntosh, MPH, CPH Jean L. Frank, MPH





Prevention Research Center for Healthy Neighborhoods at Case Western Reserve University

Cuyahoga County Youth Risk Behavior Survey (YRBS)

- Patterned after the Centers for Disease Control (CDC) and Prevention
- Provides a "snapshot" of student's health risk behaviors
- Guided by YRBS Advisory Committee
- Wide array of topics:
 - Mental Health
 - Personal safety and violence
 - Alcohol, tobacco and other drug use
 - Dietary behavior, weight, and physical activity
 - Sexual behaviors
 - Protective factors

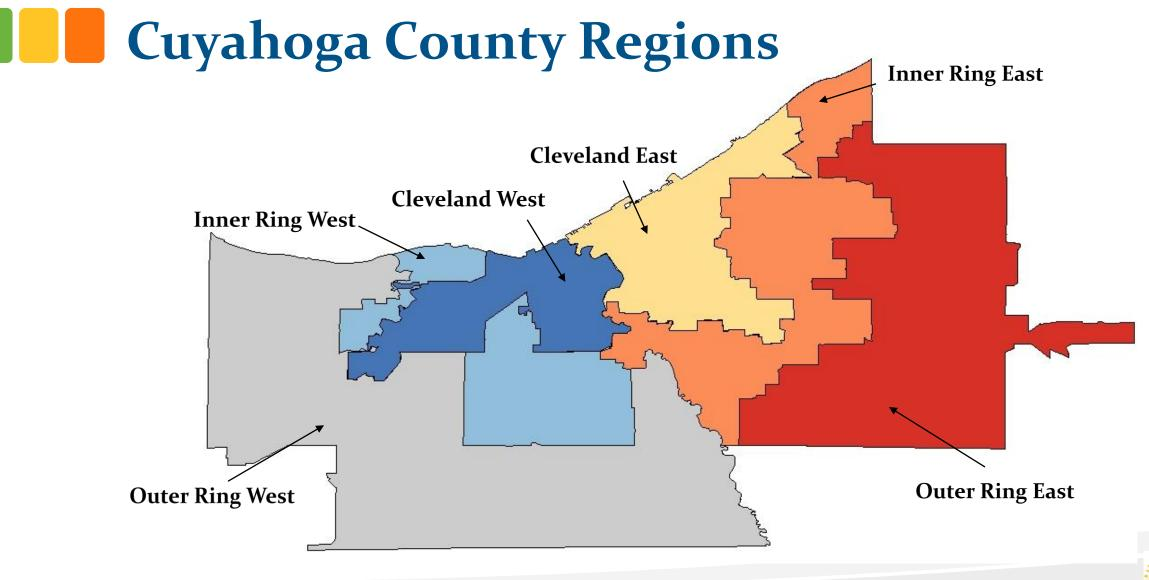




History of YRBS in Cuyahoga County

- 2000:
 - Obtained support from Child & Family Health Services/CCBH
- 2005:
 - County-wide
 - Alternating annually between Middle and High Schools
- 2010:
 - County-wide as well as 6 regions
 - Alternating annually between Middle and High Schools
- 2012 present
 - Census administrations in Cleveland Metropolitan School District







YRBS Middle School Participation History

- 2010: 52/66 schools
- 2012: 89/102 schools
- 2014: 97/109 schools
- 2016: 95/104 schools

- 8,310 surveys
- 12,341 surveys
- 12,607 surveys
- 13,261 surveys



YRBS High School Participation History

- 2011: 40/54 high schools
- 2013: 43/54 high schools
- 2015: 45/58 high schools
- 2017: 45/58 high schools

12,749 surveys 16,855 surveys 11,856 surveys 13,907 surveys



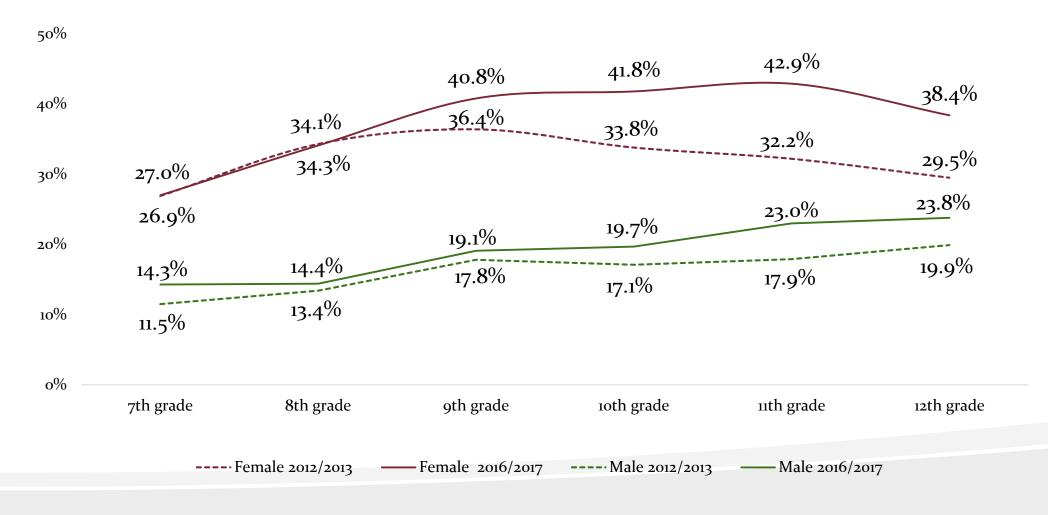
Depressive Symptoms

During the past 12 months, did you ever feel so sad or hopeless almost every day for **two weeks or more in a row** that you stopped doing some usual activities?

A. YesB. No

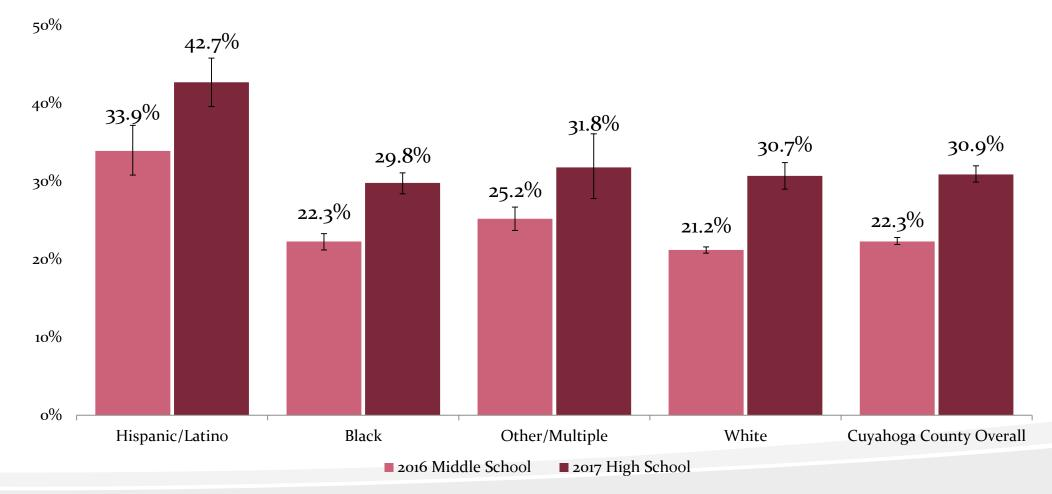


Depressive Symptoms, Gender, Grade, Over Time Cuyahoga County



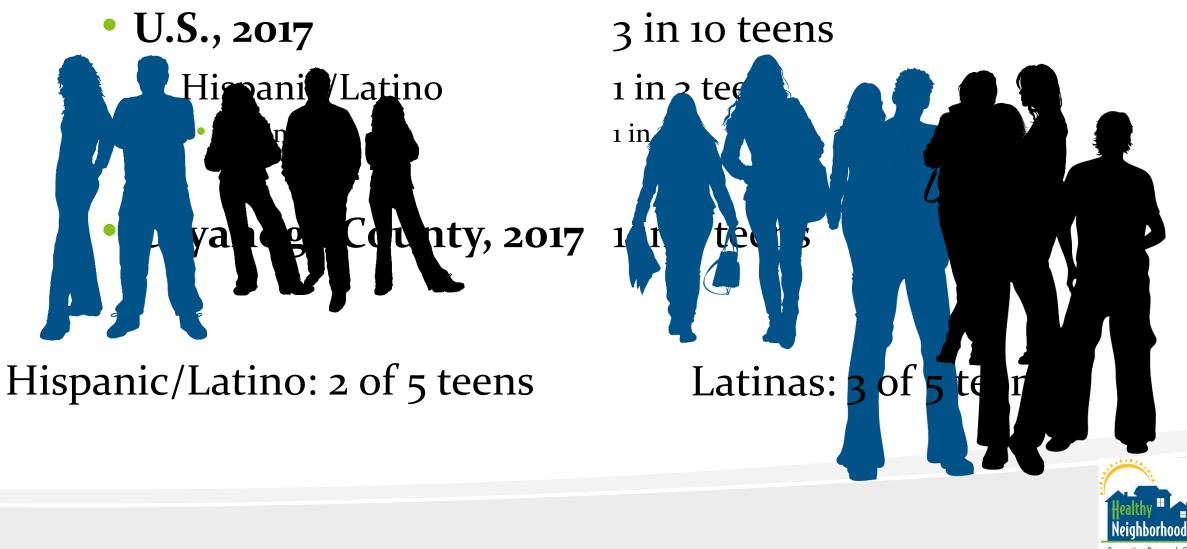


Depressive Symptoms, Race/Ethnicity Cuyahoga County



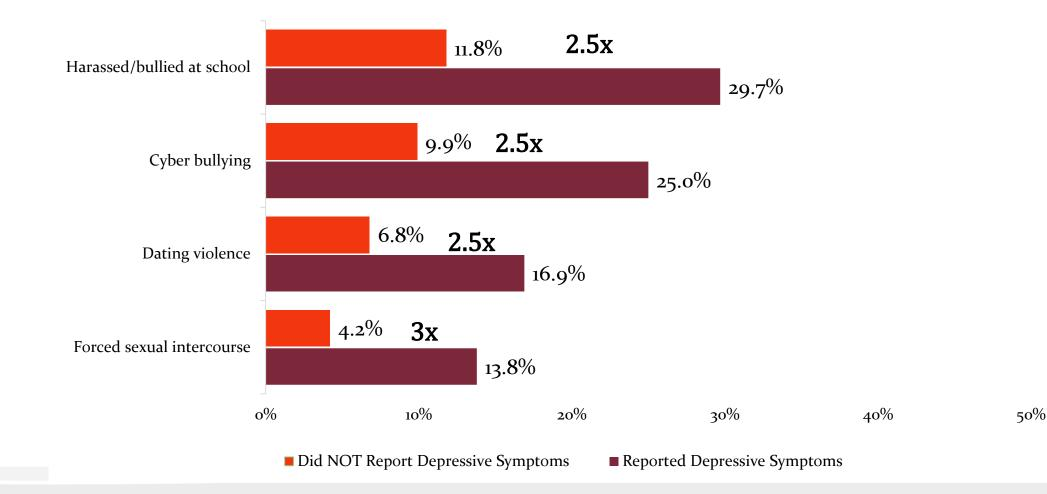


Urgency: Depressive Symptoms



Prevention Research Center at Case Western Reserve University


Depressive Symptoms & Other Behaviors, 2017 Cuyahoga County





Substance Use among High School Students Cuyahoga County

Of those high school students who report depressive symptoms:



More than 2 in 3 (71.5%) have tried alcohol. More than 1 in 2 (51.8%) have tried marijuana.

More than 1 in 5 (21.8%) have tried an unprescribed pain medication.



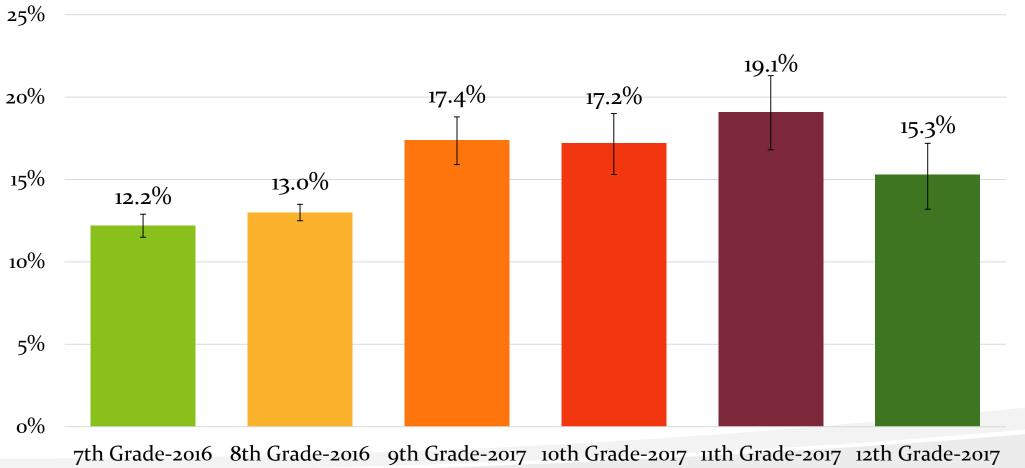


During the past 12 months, did you ever **seriously** consider attempting suicide?

A. YesB. No



Seriously Considered Attempting Suicide by Grade Cuyahoga County





Seriously Considered Attempting Suicide

• Cuyahoga County, 2017

In the past 12 months,

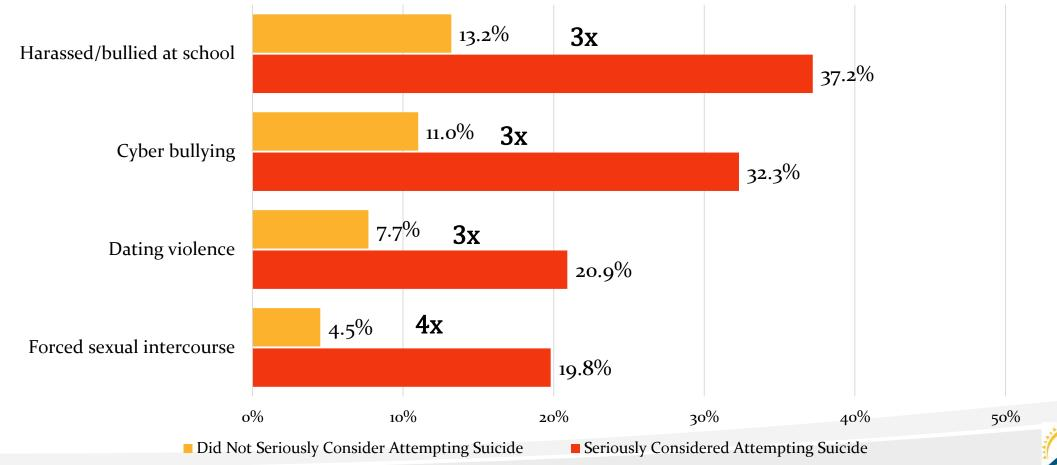
1 in 6 teens

seriously considered attempting suicide





Seriously Considered Attempting Suicide & Other Behaviors, Cuyahoga County 2017



Healthy Neighborhoods



During the past 12 months, how many times did you actually attempt suicide?

A. o times

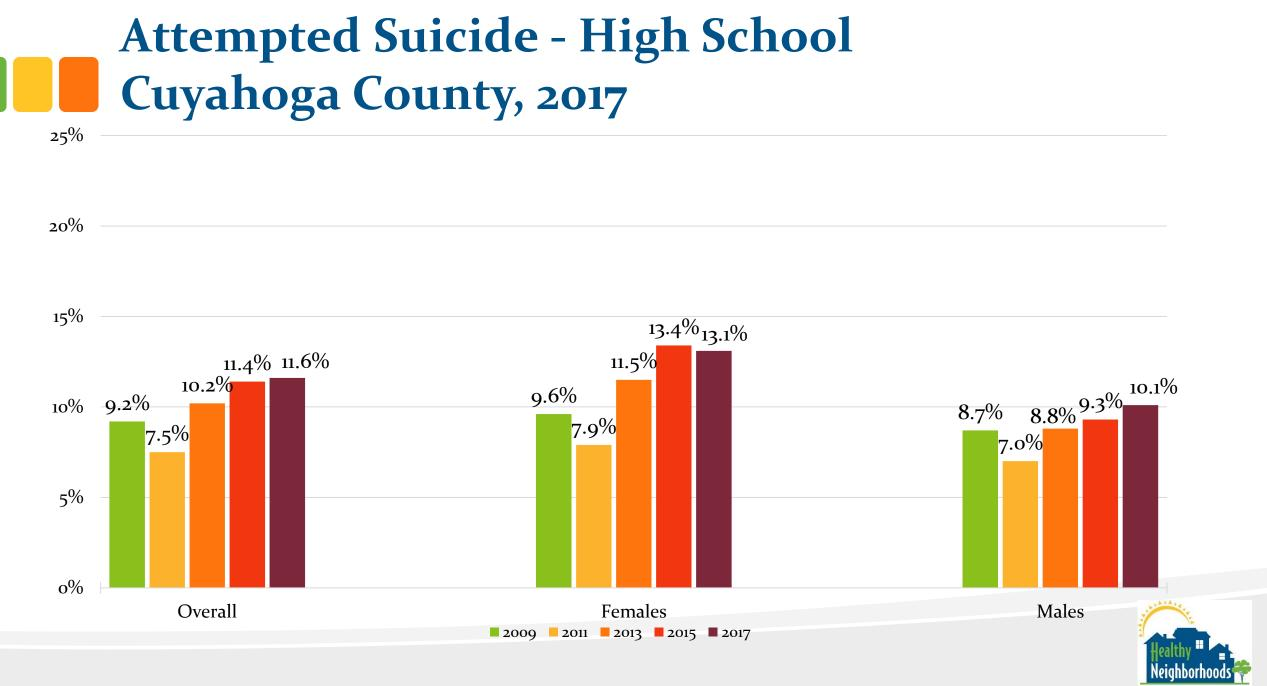
B. 1 time

C. 2 or 3 times

D. 4 or 5 times

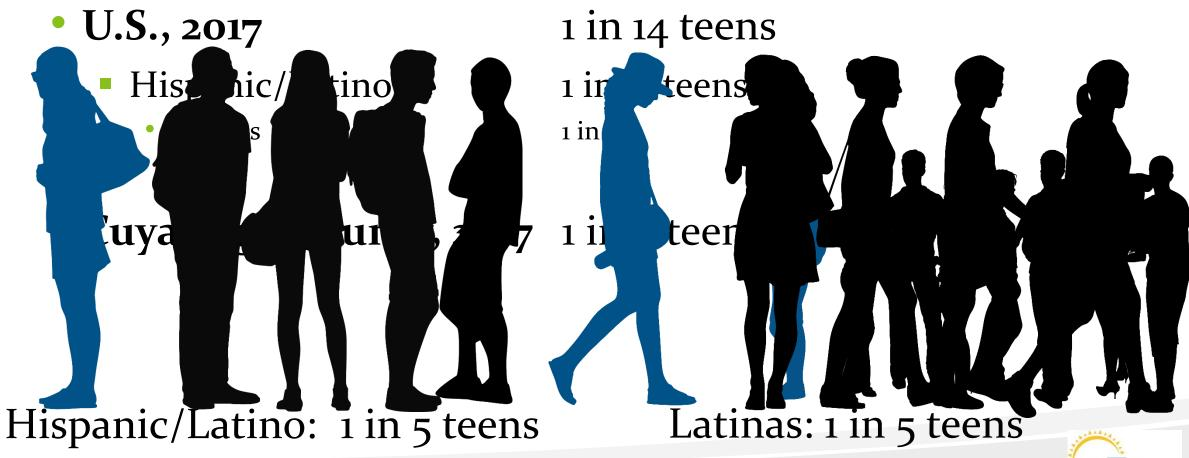
E. 6 or more times





Prevention Research Center at Case Western Reserve University

Urgency: Suicide Attempts





Deaths by Suicide, Cuyahoga County Medical Examiner's Office

	10 – 14 years		15 – 19 years	
2007	2 Males	1 Female	2 Males	1 Female
2009	2 Males	o Females	5 Males	1 Female
2011	1 Male	o Females	5 Males	1 Female
2013	3 Males	1 Female	5 Males	1 Female
2015	o Males	o Females	4 Males	2 Females
2016	o Males	o Females	5 Males	1 Female
Total	8 Males	2 Females	26 Males	7 Females



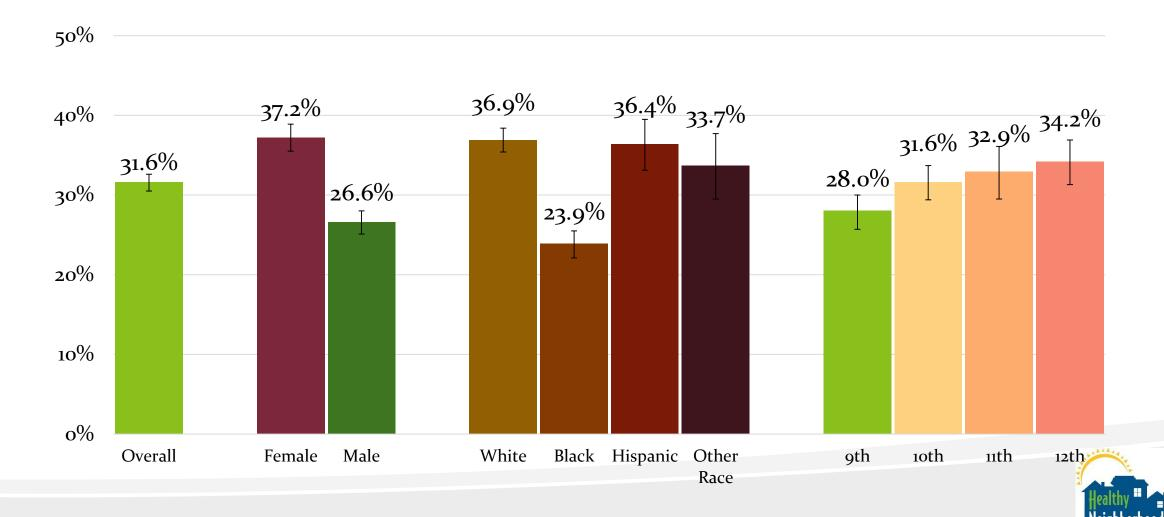
New Survey Item

Have you known someone who has completed suicide?

A. YesB. No



Knew Someone Who Completed Suicide, 2017



Prevention Research Center at Case Western Reserve University

Self-Harm, Depressive Symptoms & Suicide among Sexual Minority Youth

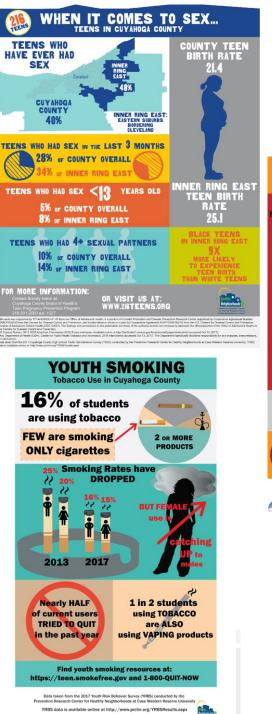
	Heterosexual	Gay, lesbian or bisexual	Not sure
Intentional self-harm	14.5%	43.0%	34.2%
	(13.8-15.3)	(40.1-45.9)	(29.5-39.1)
Depressive symptoms	26.6%	59.9%	45.1%
	(25.7-27.6)	(56.8-62.9)	(39.8-50.5)
Seriously considered suicide	13.8%	40.8%	31.8%
	(12.9-14.7)	(37.6-44.0)	(27.1-37.0)
Attempted suicide	9.5%	24.5%	20.3%
	(8.8-10.3)	(21.4-27.8)	(16.3-25.0)
Knew someone who	30.0%	43.3%	38.3%
completed suicide	(28.9-31.1)	(40.0-46.6)	(33.4-43.4)

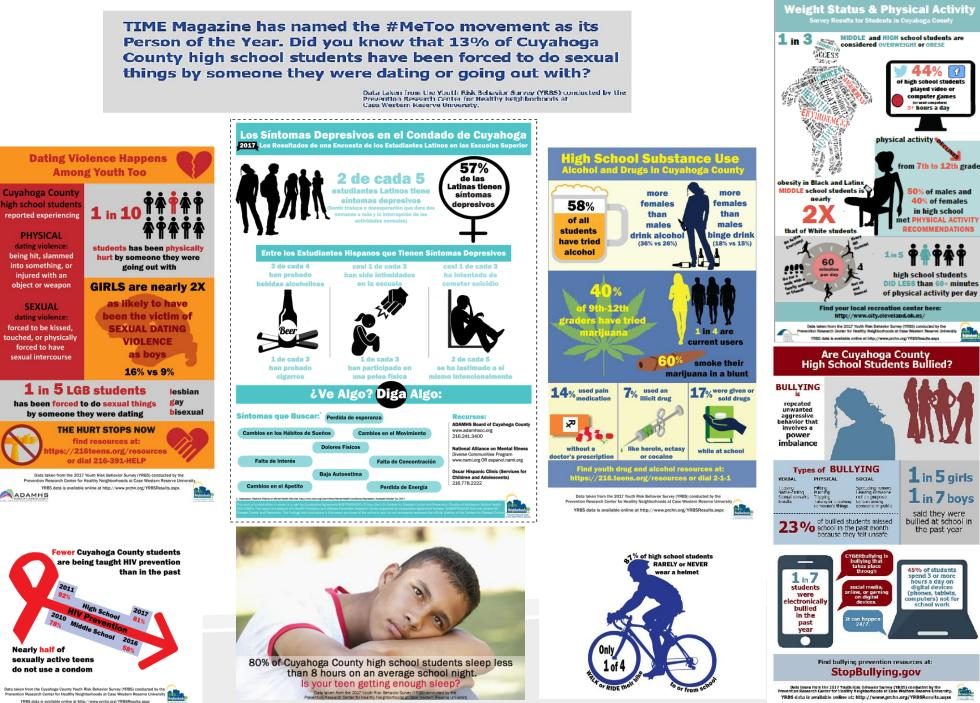


Summary

- The prevalence of depressive symptoms among high school students has increased overall, driven by increases among females.
- Students of Hispanic/Latino ethnicity in both middle and high school are more likely than other race/ethnicities to experience depressive symptoms.
- Prevalence of bullying, dating and sexual violence, are higher among students with depressive symptoms and for those who have seriously considered attempting suicide than for those who have not.
- Students of sexual minority status have higher prevalence of depressive symptoms and suicidal ideation, than students who describe themselves as heterosexual.







played video or

(or used computers) + hours a day

nputer games

50% of males and

40% of females

in high school

1 in 5 girls

l in 7 boys

said they were

bullied at school in the past year

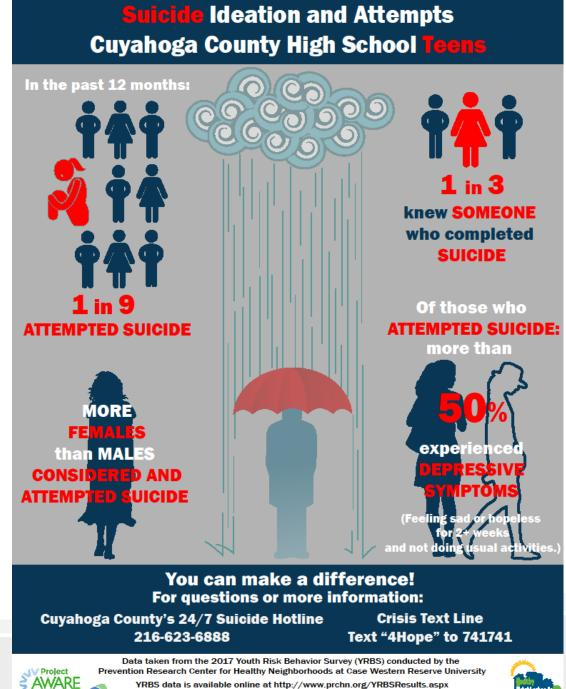
45% of students

snend 3 or more hours a day on digital devices

(phones, tablets


computers) not fo

school work



3 Ohio


Data Briefs

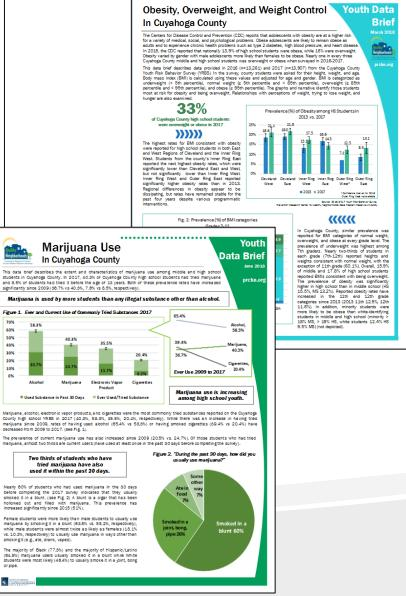


>>>>>

70% 576

🕊 ă





Contact Information

Briana McIntosh, MPH, CPH

Field Surveillance Coordinator

Prevention Research Center for Healthy Neighborhoods

Briana.mcintosh@cas.edu

Phone: <u>216-368-6571</u>

Jean L. Frank, MPH

Manager of School-based Surveillance and Evaluation

Prevention Research Center for Healthy Neighborhoods

jean.frank@case.edu

Phone: <u>216-368-5913</u>

website: http://www.prchn.org/YRBSResults.aspx



Acknowledgements

- Funding provided by:
 - Cooperative Agreement #1-U48-DP-005030 and #U87PS004165-02 from the U.S. Centers for Disease Control and Prevention (CDC)
 - Educational Service Center of Cuyahoga County
 - Alcohol, Drug Addiction and Mental Health Services Board of Cuyahoga County (ADAHMS-CC)
 - The George Gund, Mt. Sinai, St. Luke's, Sisters of Charity, and The Cleveland Foundations.

